

TO LET

Bespoke, Stylish Grade A Offices in a Landscaped Setting 5,000 – 41,503 sq ft



Savannah Way

overview \

Located on the established and award winning Leeds Valley Park, out of town office premises, 2 Savannah Way is unrivalled in its offer.

A recent comprehensive refurbishment programme has seen the building stripped back to provide the latest state of the art Grade A offices, finished to a bespoke specification, providing you with everything you need now and for years to come.



















specification >

A refurbishment second to none, at the heart of which is sustainability and longevity, 2 Savannah Way benefits from:



Fully Refurbished Throughout



Double Height Feature Reception



New Lifts



New Raised Access Flooring



Shower and Locker Facilities



Cycle Storage



DDA Compliant



Booth Seating



220 Car Parking Spaces Ratio of 4 per 1,000 sq ft

ESG >

Environmental, Social and Governance.



Targeting BREEAM In-Use 'Very Good'



4 Electric Car Charging Points




LED Lighting



New VRF Air Conditioning



EPC Rating E

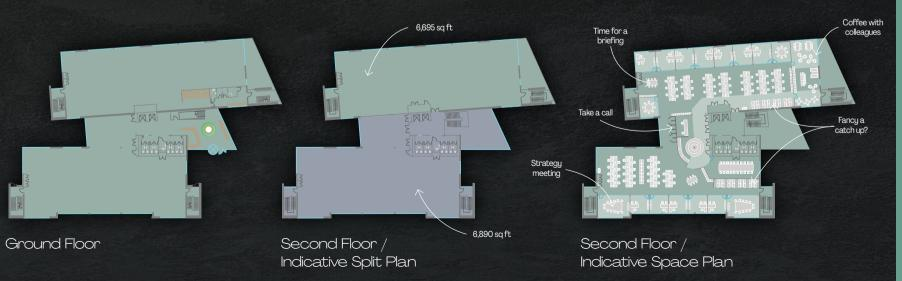




Ground Floor
First Floor
Second Floor
Total

13,833 sq ft / 1,285 sq m 13,837 sq ft / 1,286 sq m 13,833 sq ft / 1,285 sq m 41,503 sq ft / 3,856 sq m

accommodation \



	Boardroom (20 persons)	
	Large Meeting Rooms (12 persons)	
	Small Meeting Rooms (8 persons)	
	Small Offices	12
	Open Plan Workspaces	64
	Open Booths (4 persons)	
	Phone Pods	6
	Large Café Bar	
	Tea Room	1







location

2 Savannah Way is situated on Leeds Valley Park ideally located adjacent to Junction 7 of the M621 and Junction 44 of the M1 Motorway. Leeds City Centre is just 4 miles away providing occupiers with fantastic accessibility and connections.



ROAD

0.7 MILES DRIVE TO J44 M1

MANCHESTER 49 miles

NOTTINGHAM 69 miles

LIVERPOOL 75 miles

BIRMINGHAM 111 miles

LONDON 192 miles

GLASGOW 221 miles



RAIL

5 MILES DRIVE TO LEEDS STATION

MANCHESTER 49 minutes

SHEFFIELD

1 hour 5 minutes

NEWCASTLE 1 hour 21 minutes

LIVERPOOL 1 hour 25 minutes

LONDON KINGS CROSS 2 hours 11 minutes

BIRMINGHAM 2 hours 12 minutes

EDINBURGH 3 hours











BUS STOP 3 MINUTES WALK AWAY. 24 MINUTES BUS JOURNEY INTO LEEDS. Savannah Wav

2

Further Information \

Terms

The accommodation is available either as a whole, floor by floor or a part floor basis. Further information is available on request.

Energy Performance Certificate

The premises have been assessed to have an EPC Rating of B.


VAT

The premises are elected for VAT.

Viewings

Strictly by appointment with the joint letting agents.

IMPORTANT NOTICE RELATING TO THE MISREPRESENTATION ACT 1967 AND THE PROPERTY MISDESCRIPTION ACT 1991 (Repeal) Order 2013. CBRE and Knight Frank on their behalf and for the sellers or lessors of this property whose agents they are, give notice that: (i) The Particulars are set out as a general outline only for the guidance of intending purchasers or lessees, and do not constitute, nor constitute part of, an offer or contract. (ii) All descriptions, dimensions, references to condition and necessary permissions for use and occupation, and other details are given in good faith and are believed to be correct, but any intending purchasers or tenants should not rely on them as statements or representations of fact, but must satisfy themselves by inspection or otherwise as to the correctness of each of them; (iii) No person employed by CBRE and Knight Frank has any authority to make or give any representation or warranty in relation to this property. Unless otherwise stated prices and rents quoted are exclusive of VAT. The date of this publication is March 2023.





ALEX HAILEY
Alex.Hailey@cbre.com

CLAIR MCGOWAN
Clair.McGowan@cbre.com



ELIZABETH RIDLER

 ${\bf Elizabeth. Ridler@knight frank. com}$

VICTORIA HARRIS

Victoria.Harris@knightfrank.com